Decorative Curtain Poles





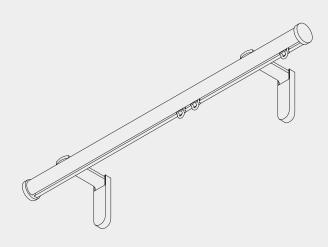
Application Chart

Operation	Dime	nsions	Applio	cation	Prof	ile			Featu Optio			Fitti Opti	ng ions	Fitti Sur	ing faces		
Oper	(max.)	kg max.	Single Stack	Pair Stack	Profile Number	Dimensions in mm	Gliding Channel (mm)	Min. Bending Radius (mm)	Various Finials availble	Intermediate Pulley available	Wave Glider Cord	Ceiling Fix	Wall Fix	Wood	Concrete	Suspended Ceiling	System
					1003	23 20 20 3.7	3.7	150	•			•	•	•	•	•	1003 M Mini Metropole
					6103	30 27 5.4	5.4	300	•		•	•	•	•	•	•	6130 M Metropole
	6 m	14	•	•	1003	30 27 5.4	5.4	450	•	•	•	•	•	•	•	•	6120 M Metropole



Hand Operated Curtain Pole System

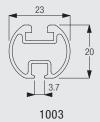
Silent Gliss® 1003M Mini Metropole



Product Information

- Hand operated curtain poles for domestic and contract applications.
- Ideal for bay windows.
- For light to medium weight curtains.
- Made to measure.
- Profile length 6m (chrome effect 4m).
- Four different finishes black, silver, chrome effect, gunmetal and white.
- Range of decorative finial and midial designs in different styles and colours based around 6 moods - mono, teatro, primavera, studio, overture and metropolitan.
- Midial designs can also be used with holdback arms to create an attractive addition.
- Wall fix only with standard or 'ultra' brackets.
- Unlike other poles, 1003 can be bent to a small radius for bay windows etc.

Profile and Bending Information





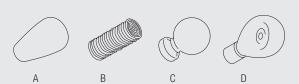
Design Options

Finials



Finials are decorative elements that fit at the end of the pole.

Please refer to the specific Metropole brochure for more detailed and colour descriptions.



A: Paddle

B: Pepito

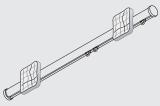
C: Ball

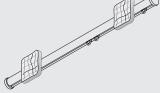
D: Hepworth

Without finial, endcaps with matching colour of the pole will be applied. Please refer to the specific Metropole brochure for more detailed and colour descriptions.

Medials









Midials are a curtain pole decoration projected in front of the pole. They cannot be used for ceiling fix applications.

Please refer to the specific Metropole brochure for more detailed and colour descriptions.





Medial with 55mm side length "Nugget", available in grey, amber or brown glass.

Nugget midials are available as holdbacks.

Please refer to the specific Metropole brochure for more detailed and colour descriptions.

Combine Metropole with Roman Blinds

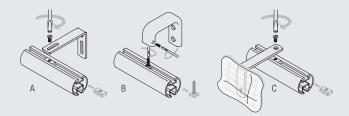
All of the Metropole systems can be used to create a winning new look - the METROPOLE ROMAN (Silent Gliss Roman Blind system 2010). Using a new technique either tab-top or flat-heading Roman blinds are hung from the Metropole and operated by a patented cord-lock system.

Fitting Information

Bracket Positioning when using stardard brackets 3134-3136 or Ultra brackets 6133/6134



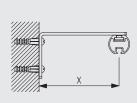
Fitting of track to brackets



A: Using brackets 3134 - 3136 B: Using brackets 6133 and 6134

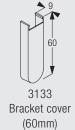
Fitting Options

Wall fix with brackets 3134/3135/3136 and bracket cover 3133



	X
3134	52mm
3135	72mm
3136	92mm



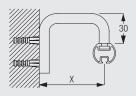






5

Wall fix with ultra brackets 6133 and 6134



	Χ
6133	65mm
6134	115mm





Ceiling fix with support 6138P





Standard Accessories 0706 End cover 3070 End stop 3133 Bracket cover (60mm) 3134 Bracket (60mm) 3533 Glider 3534 Glider 3533 in strip form **Optional Accessories** 0732 Hexaganol Nut 0733 M6 Washer for Midial 0797a Medial bracket 3135 Bracket (80mm) 3136 3582 Bracket (100mm) Hook 6133 Bracket (70mm) 6134 Bracket (120mm)

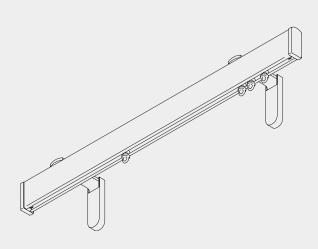


6138p

Ceiling Support

Hand Operated Curtain Pole System

Silent Gliss® 6100M Metroflat

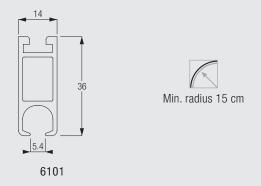


Product Information

- Hand operated system for domestic and contract applications.
- Attractive contemporary appearance for modern interiors.
- Can be bent to a small radius for bay windows.
- Available in 4 finishes chrome effect, silver, black and gunmetal.
- Accessorised with matching endcaps and co-ordinated or matching brackets / bracket covers
- Easy fitting to wall or ceiling with choice of standard or 'ultra' brackets.
- For medium to heavy curtains.

0--

Profile and Bending Information

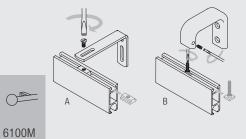


Fitting Information

Bracket Positioning when using stardard brackets 3134-3136 or Ultra brackets 6133/6134



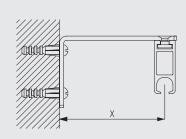
Fitting of track to brackets



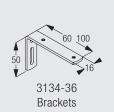
A: Using brackets 3134 - 3136 B: Using brackets 6133 and 6134

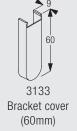
Fitting Options

Wall fix with brackets 3134/3135/3136 and bracket cover 3133



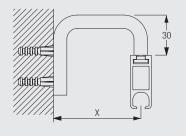
	Χ
3134	52mm
3135	72mm
3136	92mm







Wall fix with ultra brackets 6133 and 6134

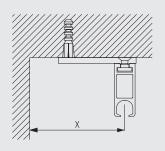


Χ
65mm
105mm





Ceiling fix with support 6138P





Standard Accessories





6100M

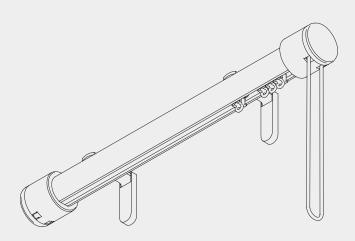
Optional Accessories

0732	Hexaganol Nut	0733	M6 Washer for Midial	
0797a	Medial bracket	3135	Bracket (80mm)	
3136	Bracket (100mm)	3582	Hook	
6117	Clamping piece	6133	Bracket (70mm)	
6134	Bracket (120mm)	6138p	Ceiling Support	
6283	Roller			



Cord Operated Curtain Pole System

Silent Gliss® 6120M Metropole

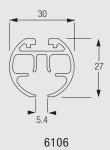


Product Information

- Cord operated system for domestic and contract applications.
- 6120 can be bent to a small radius for bay windows etc..
- For light to medium weight curtains.
- Made to measure.
- Profile length 6m (chrome effect in 4m).
- Choice of 13 different finishes chrome effect, gunmetal, anodised silver, black, white, diva gold, classic gold and wood effects; wenge, mahogany, cherry wood, honey maple, teak and beech.
- Easily fitted to wall or ceiling with choice of standard or 'ultra' brackets (for chrome effect, gunmetal, white and black only).
- Optional designer cord weights.
- A limited range of finials can be used as well as midials.

0

Profile and Bending Information





System Dimensions

Max. Curtain Weights

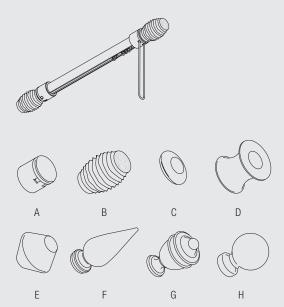
	1 m	2 m	3 m	4 m	5 m	6 m
- -	10	9	9	9	8	8
- 	11	11	10	10	9	9
	8	7	7	7	6	6
	9	8	8	8	7	7
	5	4	4	4	3	3
	6	5	5	5	4	4
in the state of th	4	3	3	3	2	2
AND BASE	5	4	4	4	3	3
					(1	kg max.)



6120M

Design Options

Finials

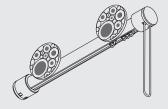


Finials are decorative elements that fit on at the end of the pole. Metropole corded is available with the finial option of ball end, crossgrain finials , or any of the woodend finials.

Please refer to the specific Metropole brochure for more detailed and colour descriptions.

- A: Without finials, endcaps with matching colour of the pole will be applied.
- B: Ball End
- C: Cross-grain
- D: Woodend (Alpha, Beta, Gamma)

Medials









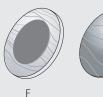


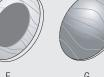












Midials are a cortain pole decoration projected in front of the pole. They cannot be used for ceiling fix applications.

Please refer to the specific Metropole brochure for more detailed and colour descriptions.

Midials with 90 mm diameter

- A: Bamboo disc
- B: Mother of Pearl Disc
- C: Veener Disc

Medials with 100 mm diameter

- A: Crackle (fuchsia, lilac)
- B: Discus Glas (red, white amber, purple, lilac)
- C: Wood/Leather (oak, walnut)
- D: Wood (oak, walnut)

Holdbacks



Please refer to the specific Metropole brochure for more detailed and colour descriptions.

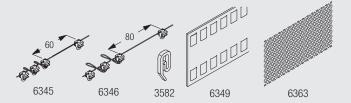
Midial designs can be used on matching holdback arms.



Wave curtain heading system



The Wave is an exciting new contemporary curtain heading system which allows curtains to hang in a continuous wave which is smooth, simple and elegant.



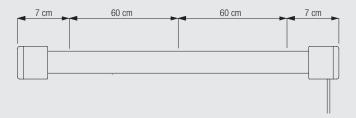
The Wave components are:

6345 Glider Cord 60mm 6346 Glider Cord 80mm 3582 Hook 6349 Curtain tape

6363 Iron tape

Fitting Information

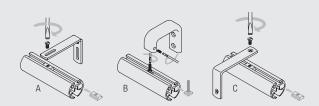
Bracket Positioning



The fixing points are for both available brackets identical.

For the standard bracket 3134-3136 or the ultra brackets 6133 and 6134 $\,$

Fitting of track to brackets

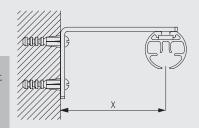


A: Using brackets 3134 - 3136

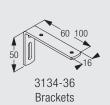
B: Using brackets 6133 and 6134

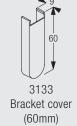
Fitting Options

Wall fix with brackets 3134/3135/3136 and bracket cover 3133



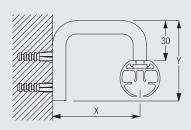
	Χ
3134	52mm
3135	72mm
3136	92mm



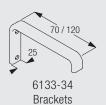




Wall fix with ultra brackets 6133 and 6134

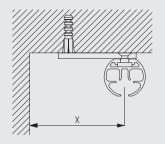


	Χ
6133	65mm
6134	115mm





Ceiling fix with support 6138P





Standard Accessories

Single Parts

3091	Cord	3133	Bracket cover (60mm)	
3134	Bracket (60mm)	3287	Support right comb.	
6063	Overlap arm	6065	Eye endstop	
6106	Profile	6113	Case	
6114	Cover (ø 40mm)	6143	Glider 6144 in strip form	
6354	Pilot runner			

Sets

6119 Guide returns, containing	3287	Support right comb.	2	
	6113	Case	2	
	6114	Cover (ø 40mm)	2	
	6354	Pilot runner	2	



Optional Accessories

Single Parts

0518	Cord weight	0519	Cord Weight	
3135	Bracket (80mm)	3136	Bracket (100mm)	
6133	Bracket (70mm)	6134	Bracket (120mm)	
6138p	Ceiling Support	6283	Roller	

Sets

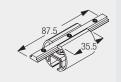
6165 Intermediate pulley, containing	6103	Profile	1	
	6164	Clamping piece	1	
	6169	Holder	1	

Useful Measures



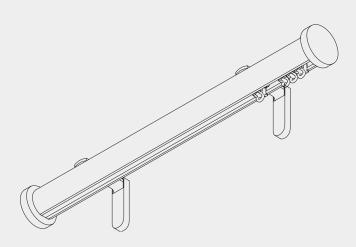
6063	Overlap arm	126 49

6165 Bracket



Hand Operated Curtain Pole System

Silent Gliss® 6130M Metropole

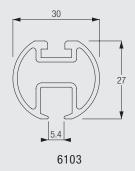


Product Information

- Hand operated system for domestic and contract applications.
- Attractive contemporary appearance for modern interiors.
- Unlike other poles, 6130 can be bent to a small radius for bay windows.
- Choice of 13 different finishes gunmetal, black, white, diva gold, classic gold, chrome effect, anodised silver and wood effects; wenge, mahogany, cherry wood, teak, honey maple and beech.
- Metropole is available in six colour co-ordinated moods; mono, primavera, studio, overture, teatro and metropolitan.
- Poles, finials and midials can be mix and match purchased from these moods.
- Accessorised with matching end caps and co-ordinated or matching brackets/bracket covers.
- A wide range of finials is available for the 6130 hand operated system.
- A range of midials a decoration projected in front of the pole is available for Metropole. Midials cannot be used for ceiling fix applications. All midials can be used as holdbacks.
- Easy fitting to wall or ceiling with a choice of standard or 'ultra' brackets (for black, gunmetal, chrome effect, anodised silver and white only).
- For medium to heavy curtains.
- Can also be used with Roman Blinds see Metropole Roman system 2010.

0-

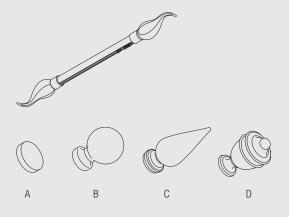
Profile and Bending Information

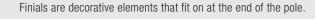




Design Options

Finials





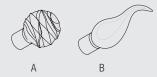
Please refer to the specific Metropole brochure for more detailed and colour descriptions.

- A: Without finials, endcaps with matching colour of the pole will be applied.
- B: Ball End
- C: Spear End
- D: Urn End





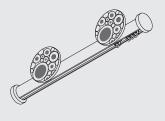
- A: Cross Grain
- B: Woodend Alpha
- C: Woodend Beta
- D: Woodend Gamma



A: Trail Glass

B: Iris Clear

Medials



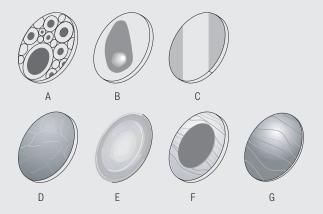


Please refer to the specific Metropole brochure for more detailed and colour descriptions.



Midials with 90 mm diameter

- A: Bamboo disc
- B: Mother of Pearl Disc
- C: Veener Disc



Medials with 100 mm diameter

- A: Crackle (fuchsia, lilac)
- B: Discus Glas (red, white amber, purple, lilac)
- C: Wood/Leather (oak, walnut)
- D: Wood (oak, walnut)

Holdbacks



Midial designs can be used on matching holdback arms.

Please refer to the specific Metropole brochure for more detailed and colour descriptions.

Combine Metropole with Roman Blinds

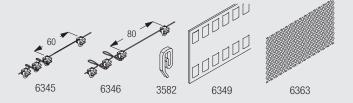
All of the Metropole systems can be used to create a winning new look - the METROPOLE ROMAN (Silent Gliss Roman Blind system 2010). Using a new technique either tab-top or flat-heading Roman blinds are hung from the Metropole and operated by a patented cord-lock system.

Wave curtain heading system



The Wave is an exciting new contemporary curtain heading system which allows curtains to hang in a continuous wave which is smooth, simple and elegant.





The Wave components are:

6345 Glider Cord 60mm 6346 Glider Cord 80mm 3582 Hook 6349 Curtain tape 6363 Iron tape

Fitting Information

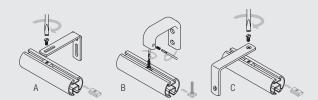
Bracket Positioning when using stardard brackets 3134-3136



The fixing points are for both available brackets identical.

For the standard bracket 3134-3136 or the ultra brackets 6133 and 6134

Fitting of track to brackets

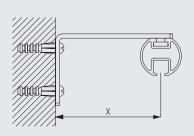


A: Using brackets 3134 - 3136

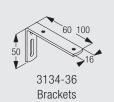
B: Using brackets 6133 and 6134

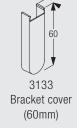
Fitting Options

Wall fix with brackets 3134/3135/3136 and bracket cover 3133



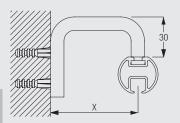
	Χ
3134	52mm
3135	72mm
3136	92mm







Wall fix with ultra brackets 6133 and 6134



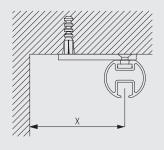
	Х
6133	65mm
6134	115mm







Ceiling fix with support 6138P





Standard Accessories

0707	End cover metal	3133	Bracket cover (60mm)	
3134	Bracket (60mm)	6065	Eye endstop	
6103	Profile	6143	Glider 6144 in strip form	

Optional Accessories

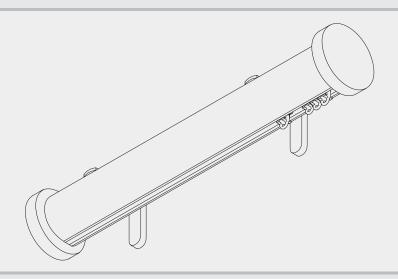
0732	Hexaganol Nut	0733	M6 Washer for Midial	
0797a	Medial bracket	3135	Bracket (80mm)	
3136	Bracket (100mm)	3582	Hook	
6133	Bracket (70mm)	6134	Bracket (120mm)	
6138p	Ceiling Support	6143	Glider 6144 in strip form	
6283	Roller			





Hand Operated Curtain Pole System

Silent Gliss® 6140M Jumbo Metropole



Product Information

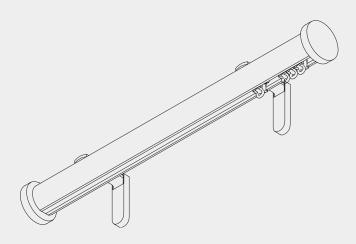
•

0.00



Hand Operated Curtain Pole System

Silent Gliss® 6103M Metropole

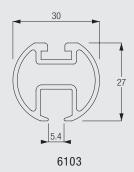


Product Information

- Hand operated system for domestic and contract applications.
- Attractive contemporary appearance for modern interiors.
- Unlike other poles, 6130 can be bent to a small radius for bay windows.
- Choice of 13 different finishes gunmetal, black, white, diva gold, classic gold, chrome effect, anodised silver and wood effects; wenge, mahogany, cherry wood, teak, honey maple and beech.
- Metropole is available in six colour co-ordinated moods; mono, primavera, studio, overture, teatro and metropolitan.
- Poles, finials and midials can be mix and match purchased from these moods.
- Accessorised with matching end caps and co-ordinated or matching brackets/bracket covers.
- A wide range of finials is available for the 6130 hand operated system.
- A range of midials a decoration projected in front of the pole is available for Metropole. Midials cannot be used for ceiling fix applications. All midials can be used as holdbacks.
- Easy fitting to wall or ceiling with a choice of standard or 'ultra' brackets (for black, gunmetal, chrome effect, anodised silver and white only).
- For medium to heavy curtains.
- Can also be used with Roman Blinds see Metropole Roman system 2010.

0

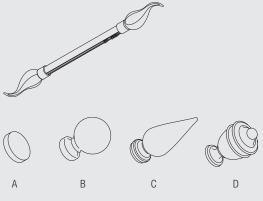
Profile and Bending Information





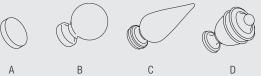
Design Options

Finials



Finials are decorative elements that fit on at the end of the pole.

Please refer to the specific Metropole brochure for more detailed and colour descriptions.



A: Without finials, endcaps with matching colour of the pole will be applied.

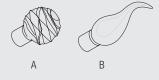
B: Ball End C: Spear End

D: Urn End



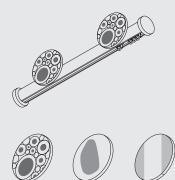


A: Cross Grain B: Woodend Alpha C: Woodend Beta D: Woodend Gamma



A: Trail Glass B: Iris Clear

Medials



Midials are a cortain pole decoration projected in front of the pole. They cannot be used for ceiling fix applications.

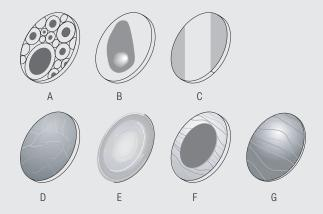
Please refer to the specific Metropole brochure for more detailed and colour descriptions.

Midials with 90 mm diameter

A: Bamboo disc

B: Mother of Pearl Disc

C: Veener Disc



Medials with 100 mm diameter

- A: Crackle (fuchsia, lilac)
- B: Discus Glas (red, white amber, purple, lilac)
- C: Wood/Leather (oak, walnut)
- D: Wood (oak, walnut)

Holdbacks



Midial designs can be used on matching holdback arms.

Please refer to the specific Metropole brochure for more detailed and colour descriptions.

Combine Metropole with Roman Blinds

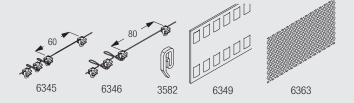
All of the Metropole systems can be used to create a winning new look - the METROPOLE ROMAN (Silent Gliss Roman Blind system 2010). Using a new technique either tab-top or flat-heading Roman blinds are hung from the Metropole and operated by a patented cord-lock system.

Wave curtain heading system



The Wave is an exciting new contemporary curtain heading system which allows curtains to hang in a continuous wave which is smooth, simple and elegant.





The Wave components are:

6345 Glider Cord 60mm 6346 Glider Cord 80mm 3582 Hook 6349 Curtain tape 6363 Iron tape

Fitting Information

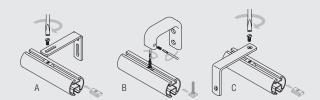
Bracket Positioning when using stardard brackets 3134-3136



The fixing points are for both available brackets identical.

For the standard bracket 3134-3136 or the ultra brackets 6133 and 6134.

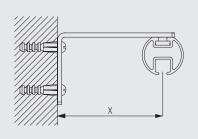
Fitting of track to brackets

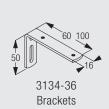


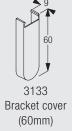
- A: Using brackets 3134-3136
- B: Using brackets 6133 and 6134

Fitting Options

Wall fix with brackets 3134/3135/3136 and bracket cover 3133

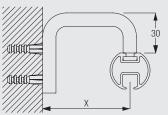








Wall fix with ultra brackets 6133 and 6134

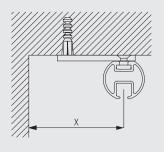






6103M

Ceiling fix with support 6138P





Standard Accessories

0707	End cover metal	3133	Bracket cover (60mm)	r
3134	Bracket (60mm)	6065	Eye endstop	
6103	Profile	6143	Glider 6144 in strip form	

Optional Accessories

0732	Hexaganol Nut		0733	M6 Washer for Midial	
0797a	Medial bracket		3135	Bracket (80mm)	
3136	Bracket (100mm)		3582	Hook	
6133	Bracket (70mm)	9	6134	Bracket (120mm)	
6138p	Ceiling Support		6143	Glider 6144 in strip form	G G G
6283	Roller				





0

www.silentgliss.com www.silentgliss.com www.silentgliss.com

Silent Gliss International Ltd. Worbstrasse 210 CH-3073 Gümligen Silent Gliss International Ltd. Worbstrasse 210 CH-3073 Gümligen Silent Gliss International Ltd. Worbstrasse 210 CH-3073 Gümligen